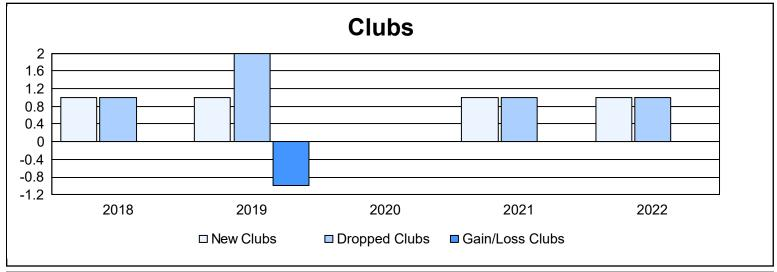
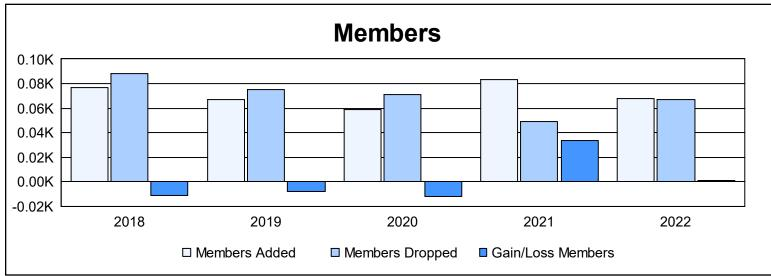
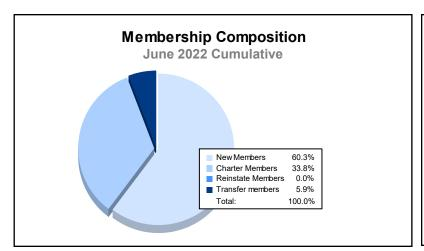
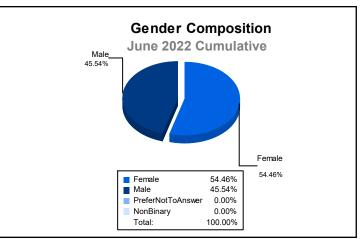
District 130 As of June 2022 Cumulative

Year	New Clubs	Dropped Clubs	Gain/ Loss Clubs	New Members	Charter Members	Reinstate Members	Transfer Members	Total Member Added	Total Members Dropped	Gain/ Loss Members
2017-2018	1	1	0	36	40	1	0	77	88	-11
2018-2019	1	2	-1	47	20	0	0	67	75	-8
2019-2020	0	0	0	55	3	1	0	59	71	-12
2020-2021	1	1	0	51	30	0	2	83	49	34
2021-2022	1	1	0	41	23	0	4	68	67	1
Average	1	1	0	46	23	0	1	71	70	1









MBR0065 Page 2 of 2 9/12/2022 2:35:19PM